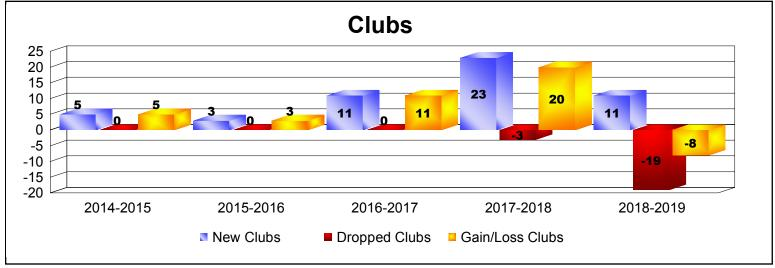
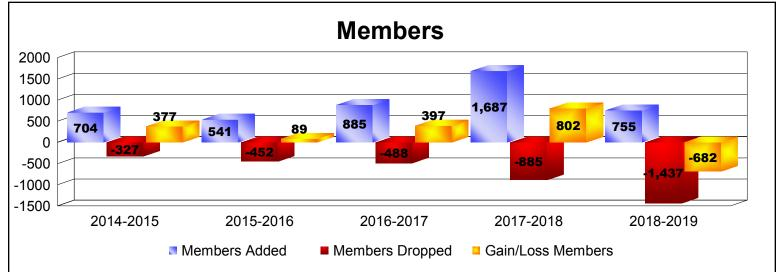
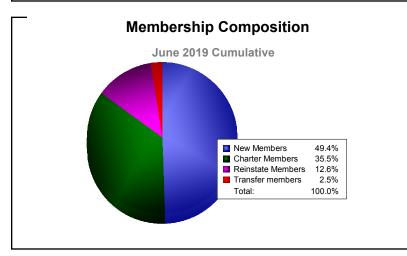
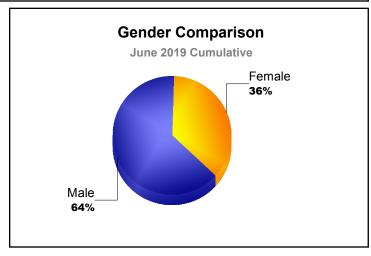
District 3231A2 As of June 2019 Cumulative

| Year | New Clubs | Dropped Clubs | Gain/ Loss Clubs | New Members | Charter Members | Reinstate Members | Transfer Members | Total Member Added | Total Members Dropped | Gain/ Loss Members |
|-----------|--------------|------------------|------------------------|----------------|--------------------|----------------------|---------------------|--------------------------|-----------------------------|--------------------------|
| 2014-2015 | 5 | 0 | 5 | 545 | 126 | 12 | 21 | 704 | -327 | 377 |
| 2015-2016 | 3 | 0 | 3 | 444 | 74 | 17 | 6 | 541 | -452 | 89 |
| 2016-2017 | 11 | 0 | 11 | 604 | 260 | 20 | 1 | 885 | -488 | 397 |
| 2017-2018 | 23 | -3 | 20 | 1103 | 522 | 42 | 20 | 1687 | -885 | 802 |
| 2018-2019 | 11 | -19 | -8 | 373 | 268 | 95 | 19 | 755 | -1437 | -682 |
| Average | 11 | -4 | 6 | 614 | 250 | 37 | 13 | 914 | -718 | 197 |









MBR0065 Page 1 of 1 10/3/2019 3:10:35PM